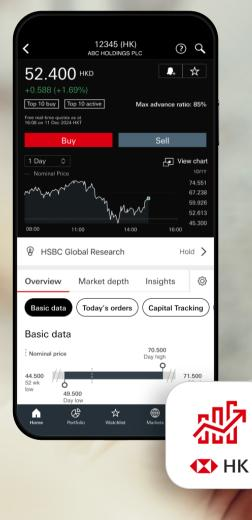
Trade Stocks & ETFs with HSBC's award-winning digital trading platform HSBC Easy Invest





Invest smarter than ever with the HSBC Easy Invest stock trading app

ABC Holdings 694.40 нкр + 12.5 HK 00001 + 12.39% + 122 XYZ CORP 135.20 нкр + 8.3	Ξ	Portfolio	?	a
234,872.52 нкр Unrealised gain/loss ++12.475 HKD Updated as at 15:41 16 Dec 2024 HKT ③ Realised gain / loss 47.52 HKD Total buying power 23,456,934.00 HKD ④ Your top holdings ④ Realised gain / loss at 15:41 11 Dec 2024 HKT ⑤ Your top holdings ④ Realised gain / loss at 15:41 11 Dec 2024 HKT. Your top holdings ④ Real-life quotes for Hong Kong stocks and US stocks as at 15:41 11 Dec 2024 HKT. Vour top holdings ● Name / code € Price/ € Unrealigain/ ABC Holdings 694.40 HKD +12.5 HK 00001 =+12.39% +123 XYZ CORP 135.20 HKD +18.3 HK 00002 =+10.52% +2 CDE COMPANY 694.40 HKD +12.5 Inf 694.40 HKD +12.5 Inf 694.40 HKD +12.5	All	Hong Kong	China A	\sim
Updated gain/loss +1.349% Updated as at 15:41 16 Dec 2024 HKT ⑦ Realised gain / loss 47.52 HKD +12.47% Total buying power 23,456,934.00 HKD ⑦ Your top holdings ② Real-ine quotes for Hong Kong stocks and US stocks as at 15:41 11 Dec 2024 HKT. ③ Name / code ♀ Price/ % change ♀ Unreal gain/ HK ABC Holdings 694.40 HKD +12.57% HK 00001 +12.39% +12. HK XYZ CORP 135.20 HKD +12.67% HK 00002 > 10.52% +2 CDE COMPANY 694.40 HKD +12.56 G) ♀ ❤				
Realised gain / loss 47.52 HKD +12.47% Total buying power 23,456,934.00 HKD ⑦ Your top holdings ♥ ⑩ ⑩ Real-time quotes for Hong Kong stocks and US stocks as at 154111 Dec 2024 HKT. Delayed quotes for China A Stocks as at 154111 Dec 2024 HKT. ♥ ⑩ Name / code € ♥ Price/ € % change € Umraal gain ABC Holdings 694.40 HKD + 12.5 HK<00002	Unrealised gain/lo	ISS		HKD
+1247% Total buying power 23,456,934.00 HKD ⑦ Your top holdings ⑦ ⑦ ⑦ Real-time quotes for Hong Kong stocks and US stocks as t15:41 11 Dec 2024 HKT. Delayed quotes for China A Stocks as at 15:41 11 Dec 2024 HKT. Unreal Konte Code ♥ 8.40 HKD +12.5 HK 00001 +12.39% +122 XYZ CORP 135.20 HKD +8.3 HK 00002 +10.52% +2 CDE COMPANY 694.40 HKD +12.5 M	Updated as at 15:	41 16 Dec 2024 HKT	?	
Your top holdings C C Real-time quotes for Hong Kong stocks and US stocks as at 15411 Dec 2024 HKT. C C Name / code € Price/ € Unreal gain/ ABC Holdings 694.40 Hkb +12.59% +122 HK 00001 € +12.39% +122 +122 KYZ CORP 135.20 Hkb € +82 +22 HK 00002 € 0002 € 0002 € 0002 € 125 Icb CODE COMPANY 694.40 Hkb ▲12.55 € 20002 € 20002 € 20002 CDE COMPANY 694.40 Hkb ▲12.55 € 20002 <td>Realised gain / I</td> <td>oss</td> <td>47.52 HKI +12.47%</td> <td>``</td>	Realised gain / I	oss	47.52 HKI +12.47%	``
Real-time quotes for Hong Kong stocks and US stocks as at 15-411 Dec 2024 HKT. Delayed quotes for China A Stocks as at 15-411 Dec 2024 HKT. Name / code € Price/ % change € Urreal gain/ ABC Holdings 694.40 HKD +12.5 +12.39% HK 00001 +12.39% +122.5 +12.20 HKD XYZ CORP 135.20 HKD +#8.3 +8.3 HK 00002 + 10.55% +22.5 +22 CDE COMPANY 694.40 HKD +12.5 € €	Total buying powe	er 23,456	,934.00 HKD	?
at 15411 Dec 2024 HKT. Delayed quotes for China A Stocks as at 15411 Dec 2024 HKT. Name / code Price/ Code Utrreal gain/ ABC Holdings 694.40 HKD 412.5 HK 00001 412.39% 4122 XYZ CORP 135.20 HKD 418.3 HK 00002 410.52% 42 CDE COMPANY 694.40 HKD 412.5 CD 412.5	Your top holdi	ngs	C	Ø
Name / code Price/ % change Urreal gain ABC Holdings 694.40 Hkb +12.5 HK HK 00001 +12.39% +122 H23 XYZ CORP 135.20 Hkb +18.3 HK HK 00002 +10.52% +22 H23 CDE COMPANY 694.40 Hkb +12.5 M	at 15:41 11 Dec 2024	4 HKT. Delayed quotes		
Name / code € % change ▼ gain/ ABC Holdings 694.40 Hkb ▲ +12.5 HK 00001 ▲ +12.39% +123 XYZ CORP 135.20 Hkb ▲ +8.3 HK 00002 ▲ +10.52% +22 CDE COMPANY 694.40 Hkb ▲ +12.5 ABC ★ ⊕ ≦				>
HK 00001 ▲ 12.39% +122 YYZ COP 135.20 HKD ▲ +8.3 HK 00002 ▲ 10.52% +2 CDE COMPANY 694.40 HKD ▲ +12.5 ⋒	Name / code 🔶			nrealis gain/le
XYZ CORP 135.20 Hkb ▲+8.3 HK 00002 ▲+10.52% +2 CDE COMPANY 694.40 Hkb ▲+12.5 G & ★ ⊕ ≦	-	694.40	1KD 🔺 +	12.55
HK 00002 ▲+10.52% +2 CDE COMPANY 694.40 нкс ▲+12.5	нк 00001	▲ +12.3	9%	+123.
CDE COMPANY 694.40 нкд ▲ +12.5			into .	
û 🛠 ☆ ⊕ 🗎				+2
	CDE COMPAN	Y 694.40 F	нкр 🔺 і	12.55
		o Watchlist	Markets Order	atatus

<	12345 (HK) ABC HOLDINGS PLC	@ Q	
52.40 +0.588 (+1. Top 10 buy	69%) Top 10 active M	ax advance ratio: 85%	
Bu 1 Day ≎		Sell	
···· Nominal Price	11:00 14:00	10/1Y 74.551 67.238 59.926 52.613 16:00	
🖗 нѕвс о	Blobal Research	но	ABC HOLDINGS PLC
Overview	Market depth	Insights	3 Months ≎ Candlestick ≎ My orders ■ My orders (twy) ■ My orders (sell) 3M/1D 330.000 330.000 330.000
Basic data	Today's orders	Capital Trac	
Basic data	a		
44.500 52 wk low	9.500	70.500 Day high	226.143 289.371 06 Oct 20 Nov Volume
	ay low	•	

Trade instantly with live market prices

- Place market and limit orders in a few clicks
- Buy and sell Hong Kong, US and China A stocks
- Access free real time quotes and advanced charting

×	Easy	Invest				
Welcome back,	Welcome back, you last logon was 15:41 HKT on 16 Dec 2024					
	\oplus	6	Ą			
News	HSBC Top Trader Club	Trade 25	My Alerts			
M	N	¢¢	±=			
IPO	HSBC Private Market Investments	ETF screener	Hong Kong Investor ID			
ß	000 ĝ	۵	ц»			
Substitute Form W-8BEN	Wealth Portfolio Lending	Virtual Asset Investor Education Centre	Special Announcem ent			
	8	Ð				
Explore HSBC Easy Invest	Wealth insights	Warrant/CBBC				
Support						
🗞 Contact	Us		>			
⑦ Help			>			

All-in-one stock trading app

- Receive personalized alerts on stock prices and news
- Subscribe and start trading IPO shares on their first listing day
- Join HSBC Top Trader Club or Trade25
 and enjoy benefits
- Explore HK/US ETFs with our ETF screener

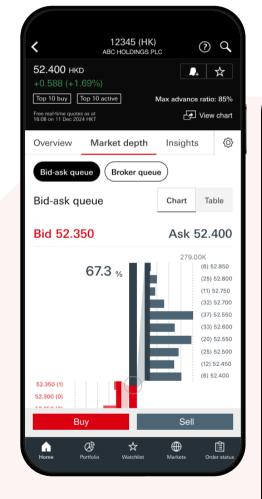
Monitor your portfolio and watchlist 24/7

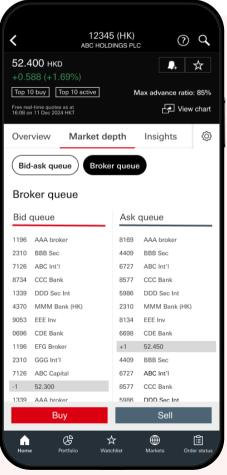
- Automatic gain/ loss tracking
- Real time updates and alerts
- Up-to-date buying power including portfolio lending credit line

Start trading with an edge

Free real-time market depth information

Free real-time level 2 market data¹, including top 10 Bid & Ask Queue and respective broker information², to help you evaluate supply and demand and work your orders with more precision.





- Identify the broker IDs currently in the Bid-Ask queue
- Click the broker ID to see their names

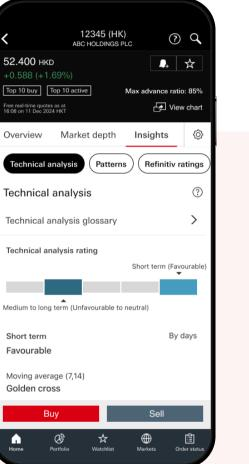
Discover and research trading ideas with TradeTrack and our stock analysis tools

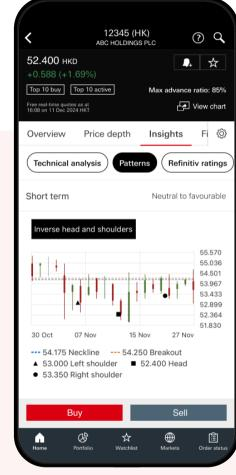
HSBC TradeTrack

HSBC's exclusive social trading capability. Uncover stocks most bought and sold by our most successful traders³, updated several times per day.

\equiv	Home	Ç, C
Q Search with stock	c name or stock co	ode
Your overview	Marke	et insights
All Hong Kong	US China A	
HSBC TradeTrac	:k ?	View all $ ightarrow$
Top 5% performers	All investors	
Top 5 stocks that HSBC's traders viewed, bought, so		ersonal Banking
Most viewed		Buy
ABC HOLDINGS HK 12345	80.900 H ▲ +2.950 +3.78	
BBB INC нк 23456	14.060 H ▼ -0.600 -4.09	
CCC HOLDINGS	377.600 H ▲ +6.600 +1.78	
DDD COMPANY HK 22222	67.750 H	
CDE Bank	283.800 H	
Home Portfolio	Watchlist Mark	ets Order status

	Market		S
Hong Kong Chi	ina A Shares	US	
HSBC TradeTrack			>
All Investors	Тор	5% per	formers
Buy Sell Ho Stocks bought by the 3 times a day		rmers, up	dated 🕐
Today's ranking	\sim	Grid	Table
Ranking/ stock code / stock name	Buy ratio	% ?	$\langle \rangle$
#01 12345 (f ABC HOLDING PLC	24% new exposure		76% incre expos
#02 23456 BBB INC	75% new exposure		25% incre expos
#03 11111 @ CCC HOLDINGS	50% new exposure		50% incre expo
#04 22222 @ DDD COMPANY Ame Portfolio	24% new Watchlist	Markets	76% incre Î Order status

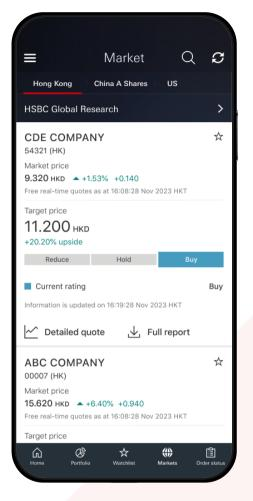




Stock insights and market consensus

Interpret trends with technical analysis, patterns and market consensus data.

- Short and mid to long term technical analysis
- Technical pattern charts with explanations
- Market consensus buy and sell ratings with target price

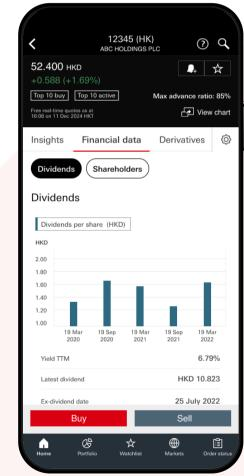


HSBC Global Research*

View full research reports from our award-winning analysts on hundreds of the most popular HK and US stocks.

Dividends

Review dividend history and upcoming distributions.



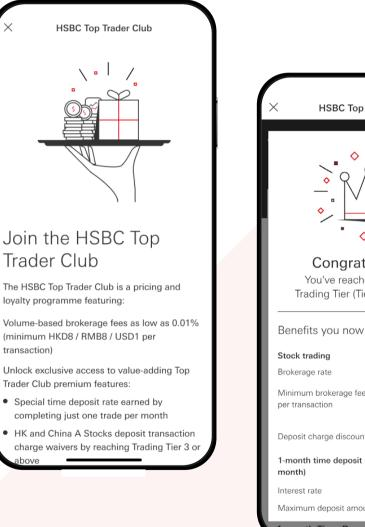
12345 (H ABC HOLDING		?	Q	
52.400 нко +0.588 (+1.69%)) +	☆	
Top 10 buy Top 10 active Free real-time quotes as at 16:08 on 11 Dec 2024 HKT	Max advan	ice ratio		
Insights Financial data	Derivat	tives	Ø	
Dividends Shareholders				
Shareholders				
Top 5 major shareholders				
Name	Shares held (10k)	Percer of sha held		
ABC Inc.	8,761	7.98%		
CDE Trust Company	3,750	3.41%	5	
The EFG Group, Inc.	3,150	2.87%		
AAA Management & Research Company	1,626	1.46%		
BBB Global Advisors Ltd.	1,175	1.97%		
View details				
Buy	Se	11		
n de ☆ Home Portfolio Watchlist) Markets	Ord	er status	

<	S	harehold	ler	
Top 5 major s	hareholder			
Name		Share held (10K)	% Shares held	Date reported
ABC Inc.		8,761	7.98%	2023-10-25
CDE Trust Cor	npany	3,750	3.41%	2023-11-29
The EFG Grou	p, Inc.	3,150	2.87%	2023-10-31
AAA Manager Research Corr		1,626	1.48%	2023-10-31
BBB Global Ad	dvisors Ltd.	1,175	1.07%	2023-10-31
Recent chang	ge in shareh	olding		
Date	Name		Chang shares	e in number of (10K)
2023-11-30	HHH Invest Manageme		+1.16	
2023-11-30	AAA Advisc	ors Limited	-6.10	
2023-11-29	CDE Trust C	Company	+50.6	0
2023-11-29	BB Asset Manageme	nt Limited	-2.16	
2023-10-31	BBB Global	Advisors Ltd.	+161.2	24

Shareholder

Learn which major shareholders have increased or decreased their positions.

Join HSBC Top Trader Club for more benefits



HSBC Top Trader Club Х \diamond **Congratulations!**

You've reached the highest Trading Tier (Tier 6) this month!

0.01%

HKD 8

RMB 8

USD 1

Waived

Benefits you now receive

Minimum brokerage fee Deposit charge discount

1-month time deposit (to be redeemed next 10% P.A. Maximum deposit amount HKD 4,000,000 1-month Time Deposits

HSBC Top Trader Club

Customized for high-volume stock investors:

- Enjoy discounted brokerage rate as low as 0.01% or HKD8 / RMB8 / USD1 per trade
- Receive 10% p.a. HKD time deposit rewards⁴
- Access to HSBC Global Research reports on over 400 HK and US stocks*
- Enjoy HK stocks monthly safe custody fee rebate when you make one trade each month⁵
- Flexible credit line up to 70% LTV on HK and US stocks at attractive interest rates
- Invitations to exclusive offline seminars and investor events ...and more benefits on the way!

You can sign up via HSBC Easy Invest > Menu > HSBC Top Trader Club

*HSBC Global Research is available to HSBC Top Trader Club members who have reached Trading Tier 2 at least once. For HSBC Premier Elite customers who have joined HSBC Top Trader Club, these reports are immediately available as a free benefit.

Kick-start your seamless investment journey

Start trading US stocks

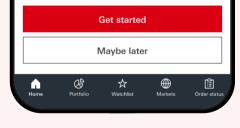
Take just a few minutes to complete the Substitute Form W-8BEN and submit it directly through HSBC Easy Invest before you start trading US stocks if you are a non-US person and have not submitted Substitute Form W-8BEN.

Simply access the feature from the menu after logging in.

Substitute form W-8BEN Substitute Form W-8BEN To trade US stocks, please complete

this Substitute Form W-8BEN, which will take about 5 minutes. If you're entitled to claim special tax treaty rates on Line 10 of the W-8BEN, you'll instead need to complete the paper form and submit it to one of our branches.

Please note, our US Stock Trading is only for non-US persons. If you are a US citizen or other US person including a resident alien individual, and you need to update your tax status in your records with us, please visit our branch and complete the W-9 form.



Wealth Portfolio Lending

Increase your financial flexibility with a secured line of credit

Your indicative limit ⑦

HKD 6,000,000

This indicative limit is based on the assets currently held in your account, for reference only.



Borrow money secured against eligible assets in your HSBC account

- · No cost to enable the credit line
- Use the credit line anytime you want simply by drawing down a negative balance on your savings account
- Enjoy competitive interest rates only on the days when you carry a negative balance
- Monitor your credit limit and account status



Get extra liquidity

Learn more and activate your Wealth Portfolio Lending^{*} on HSBC Easy Invest for extra liquidity to seize investment opportunities and other potentials as they arise.

Check the advance ratio of eligible stocks on each of their detailed quote page to stay informed.

HSBC Top Trader Club members exclusive discounted lending rate[^]: 1-month Hong Kong Interbank Offered Rate (HIBOR) + 0.7% p.a.

*Wealth Portfolio Lending is exclusively available for HSBC Premier and Premier Elite customers.

^As HSBC Top Trader Club members, you only need to complete one trade per month to enjoy the discounted lending rate. HSBC Premier Elite customers can enjoy HIBOR + 0.7% p.a. for the current month and the subsequent 3 months. HSBC Premier customers can enjoy HIBOR + 0.7% p.a. for the current month and the subsequent 2 months. The lending rates are benchmarked against 1-month Hong Kong Interbank Offered Rate (HIBOR) for Hong Kong Dollars quoted by The Hong Kong Association of Banks on such date. Investment involves risks. To borrow or not to borrow? Borrow only if you can repay!

1 in 3 Hong Kong people invest with HSBC⁶. Download HSBC Easy Invest to trade with HSBC now.





More ways to invest: You can also invest in Hong Kong, US and China A stock markets with HSBC HK Mobile Banking and HSBC Online Banking.

The screen displays are for reference and illustration purpose only. Investment involves risk. Terms and Conditions apply. The HSBC HK Easy Invest App ("Easy Invest") and the contents of this material/correspondence are provided by The Hongkong and Shanghai Banking Corporation Limited ('HSBC HK') for the use of existing HSBC HK customers only. You should download Easy Invest only if you are an existing HSBC HK customer. Easy Invest is not intended for download, or use, by any person in any jurisdiction where such download or use would be contrary to any law or regulation of such jurisdiction or where HSBC HK is not licensed or authorized to provide Easy Invest and/or any of the Services.

Award-winning digital trading platform: HSBC won top prize for Brokerage Service from 2020 to 2024 for five consecutive years and top prize for Digital Trading Platform in 2024 at the Bloomberg Businessweek - Financial Institution Awards.

For more details of HSBC Top Trader Club, please visit HSBC HK website > Investing > HSBC Top Trader Club. Depending on your monthly trading volume, you may prefer to remain in our standard pricing programme. For US stocks in particular, by opting-in to the HSBC Top Trader Club your current tariff of USD18 for your first 1,000 shares + USD0.015 for additional shares will be replaced with the HSBC Top Trader Club pricing.

For more details of HSBC Trade25, please visit HSBC HK website > Investing > HSBC Trade25

For more details of Wealth Portfolio Lending, please visit HSBC HK website > Investing > Wealth Portfolio Lending

1. Free bid-ask queue monthly quota is 1,000 quotes for HSBC Premier Elite & Premier customers; 500 quotes for non-Premier customers. Thereafter charge HKD0.1 per quote.

- 2. Bid-ask queue broker information is only available for HSBC Premier Elite and Premier customers.
- 3. Most successful traders refer to HSBC's top 5% performing Personal Banking traders. They are active stock traders with the top 5% performance in their stock portfolio over the past 6 months.
- 4. To enjoy the 10% p.a. 1-month HKD time deposit rewards, customers need to make at least 1 trade per month. Interest rates are not guaranteed and may be subject to change as per prevailing market conditions.
- 5. If you've reached Trading Tier 1 or above and have an accumulated monthly trading amount of HKD1 or more, you can enjoy safe custody fee rebate for that month via rebate on a quarterly-basis. For details, please visit HSBC HK website > Investing > HSBC Top Trader Club
- 6. Source: HSBC HK, Hong Kong Census and Statistics Department, data as of April 2023

Apple, the Apple logo, iPhone and Touch ID are trademarks of Apple Inc., registered in the US and other countries/regions. App Store is a service mark of Apple Inc. Google PlayTM is a trademark of Google Inc. AndroidTM is a trademark of Google Inc.