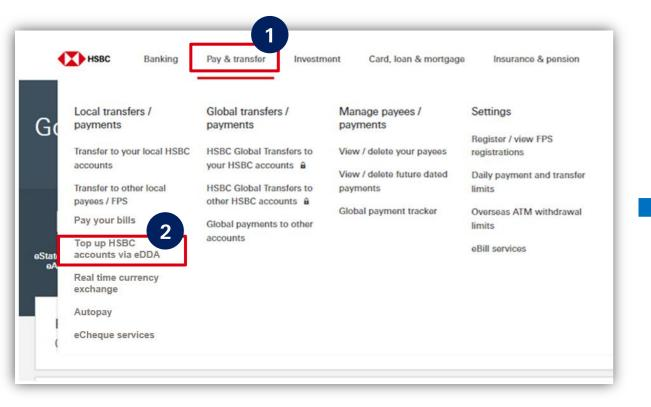
Step-by-Step Guide:

How to set up an instruction of 'Top up HSBC accounts via eDDA' through HSBC Online Banking

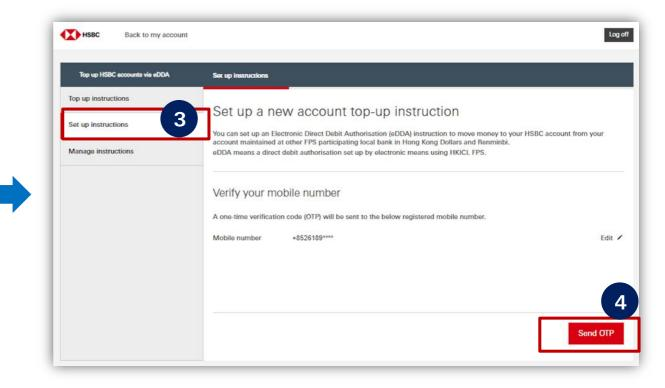


START THE JOURNEY – SET UP

Follow a few easy steps to set up an instruction for 'Top up HSBC accounts via eDDA'



- 1. Log on to the HSBC Online Banking and select 'Pay & transfer'
- 2. Select 'Top up HSBC accounts via eDDA'



3. Select 'Set up instructions' to set up a new instruction

4. Select 'Send OTP' to generate a one-time verification code which will be sent to your mobile number registered with HSBC via SMS

START THE JOURNEY – SET UP

KHABC Banking Pay & trai	nsfer Investment Card, Ioan & mortgage Insurance & pension
Top up HSBC accounts via eDDA	Set up Instructions
Top up instructions	
Set up instructions	Enter a one-time verification code
Manage instructions	We've sent a one-time verification code (OTP) to your following registered mobile phone number for verification. Please enter that code to proceed.
	Mobile number +861340508**** 5 Edit /
	One-time verification code 0 9 4 7 6 2 This code will expire in 89 seconds.
From SMS receive	ed:
	Cancel Confirm

5. Enter the 6-digit one-time verification code sent to your mobile number registered with HSBC and select 'Confirm'

HSBC Banking Pay & tran	isfer Investment Card, Ioa	n & mortgage Insurance & pension 🖉 Horg Kong SAR 🗸 Legeff
Top up HSBC accounts via eDDA	Set up instructions	
Top up instructions Set up instructions	Set up a new acco Provide the following details to con	punt top-up instruction
Manage instructions	Transfer from	
	Bank name	Select a bank to transfer from >
	Account number	7
	Transfer to	
	HSBC account	Select an account to send money to Select from your HSBC accounts
	Transfer limit	9
	Daily transfer limit	С
*		's name and identification document number must be the same as as those in HSBC's record.
	Both 'Transfer from' and 'Transfer t	o' accounts you've selected for each setup must be of the same currency.

6. Select a preferred local bank from the selected bank list that you maintain a same-name account with

7. Enter bank account number that you'd like to transfer the funds from

8. Select your HSBC account that you'd like to receive funds

9. Enter your desired daily transfer limit up to the maximum daily transfer limit as shown on the screen and select 'Continue' to proceed

* Please note the important information and ensure both 'From' and 'To' accounts selected for set-up instruction must be of the same currency (i.e. HKD account to HKD account; RMB account to RMB account)

START THE JOURNEY – SET UP

Top up HSBC accounts via eDDA	Set up instructions	
eposit Top-up		
et easy deposit	Review	
lanage easy deposit	Please check all the details carefully before you confirm the instruction. Once confirmed, your top-up instruction request cannot be recalled for amendment. You need to cancel it and set up a new instruction again.	
	Transfer from	
	Bank name and account ABC Bank 11111111	
	Transfer to	
	HSBC account HKD Current 000-123457-001	
	Transfer details	
	Maximum daily transfer limit HKD 10,000.00	
	Important information	
	Please note that the set-up and use of this transfer funds service via eDDA is subject to the FPS terms and conditions set out in	
	the relevant account terms and conditions applicable to you. Your request is subject to final approval by the selected local bank.	

10. Review and validate the details carefully and read through the important information. Select 'Confirm' to submit

HSBC				Hong Kong SAR 🗸	Log off
			-		Log on
Top up HSBC accounts via eDDA	Set up instructions				
Deposit Top-up	Confirmation				
Set easy deposit	commation				
Manage easy deposit	We've received your eDI	DA set-up instruction request at 17:32 on	7 Nov 2022.		
	Transfer from				
	Bank name and account	ABC Bank 11111111			
	Transfer to				
	HSBC account	HKD Current 000-123457-001			
	Transfer details				
	Maximum daily transfer limit	HKD 10,000.00			
	What's next?				
		d local bank to confirm your account set-up. C account and the selected local bank is comp	leted, you'll rece	ive a notification.	
*					
	Set up new instructions		Top up I	HSBC account via el	DDA

- a) Select 'Set up new instruction' for setting additional instruction to link another account to top up your HSBC account(s).
- b) If you've already received our SMS and email notifying the confirmation of set-up instruction, you can select ' Top up HSBC account via eDDA' to proceed to top-up instruction request.

REMINDER:

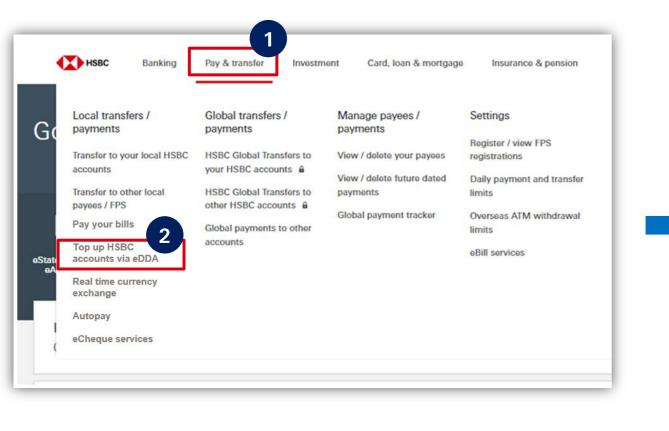
in due course.

Besides this confirmation page, you will receive our SMS and email for acknowledgement of your instruction request and notification of your set-up instruction result **Step-by-Step Guide:**

How to top up your HSBC accounts via eDDA through HSBC Online Banking



ENTER THE JOURNEY – TOP UP



- 1. Log on to the HSBC Online Banking and select 'Pay & transfer'
- 2. Select 'Top up HSBC accounts via eDDA'

HSBC Banking	Pay & transfer Investment Card, loa	n & mortgage Insurance & pension
Top up HSBC accounts via eDI		
op up instructions Set up instructions Manage instructions	You can transfer funds in Hong Ko	C account via eDDA ng Dollars and Renminbi directly from your linked account maintained at other FPS SBC account via Electronic Direct Debit Authorisation (eDDA).
-	Transfer from	
	Bank name and account	Select an account to transfer from Select a linked account at another local bank
	Transfer to	
	HSBC account	Select an account to transfer money to Select from your HSBC accounts
	Transfer amount	CNY
	this local bank account to complet	evant limits, including the daily transfer limit for the selected instruction and the master daily
	Please check your instruction deta	ils carefully before you confirm to proceed. Cancel Continue

3. Select 'Top up instructions' if you are not already on this page

INPUT INSTRUCTION – TOP UP

K HSBC Banking Pay & tran	nsfer Investment Card, Ioan & mortgage Insurance & pension
Top up HSBC accounts via eDDA	Top up instructions
Top up instructions Set up instructions Manage instructions	Top up your HSBC account via eDDA You can transfer funds in Hong Kong Dollars and Renminibi directly from your linked account maintained at other FPS participating local banks to your HSBC account via Electronic Direct Debit Authorisation (eDDA). Transfer from Bank name and account Select an account to transfer from Select a linked account at another local bank
	Transfer to Select an account to transfer money to Select frem your HSBC accounts
	Transfer amount Amount
	Important information The transfer amount will be debited from the other local bank account you selected. Please ensure there are sufficient funds in this local bank account to complete the top-up transaction. The transfer is subject to all the relevant limits, including the daily transfer limit for the selected instruction and the master daily transfer limit of HKD100,000 for Top up HSBC accounts via eDDA. Please check your instruction details carefully before you confirm to proceed.
	Cance Continue

4. Select the bank account from the list to draw the funds from

5. Select your linked HSBC bank account receiving the funds

6. Enter amount and select 'Continue' to proceed

REMINDER:

This transaction is subject to the daily transfer limit for the selected set-up instruction and the master daily transfer limit for the 'Top up HSBC accounts via eDDA' service. Please refer to our website and the participating bank list for details.

INPUT INSTRUCTION – TOP UP

Top up HSBC accounts via eDDA	Top up instructions
o up instructions	Review
	Please check all the details carefully before you continue.
inage instructions	Transfer from Bank name and account ABC Bank 11111111
	Transfer to HSBC One RMB Savings HSBC account 000-123456-833
	Transfer amount Amount CNY 112.00
	Important information The transfer amount will be debited from the other local bank account you selected. Please ensure there are sufficient funds in this local bank account to complete the top-up transaction. The transfer is subject to all the relevant limits, including the daily transfer limit for the selected instruction and the master daily transfer limit of HKD100,000 for Top up HSBC accounts via eDDA. Please check your instruction details carefully before you confirm to proceed.

7. Review and validate the details carefully and read through the important information. Select 'Confirm' to submit

Top up HSBC accounts via eDDA Top up instructions Set up instructions	Top up Instructions	
	Confirmation	
Set up instructions		
Manage instructions	We've received your account	top-up request at 16:12 on 7 Nov 2022.
	Transfer from Bank name and account	ABC Bank 11111111
	Transfer to HSBC account	HSBC One RMB Savings 000-123456-833
	Transfer details Amount Reference number	CNY 112.00 NB0773337930
	What's next? I. It will take a while for the other local Once the top-up transaction is comp HSBC account. Back to your accounts	bank to proceed your account top-up request. lete, you'll receive a notification and can find the credit transaction record in your

* Select 'Make another top up request' for submitting another instruction to top up your HSBC account(s)

REMINDER:

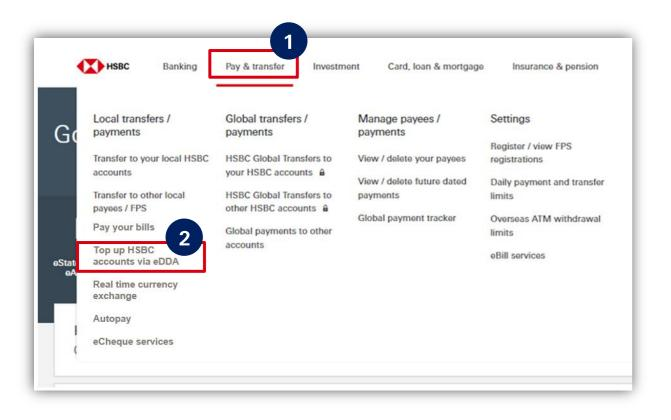
Besides this confirmation page for acknowledgement of your instruction request, you will receive our SMS and email notifying you the result of your top-up instruction in due course.

Step-by-Step Guide:

How to enquire or delete a set-up instruction of 'Top up HSBC accounts via eDDA' through HSBC Online Banking



ENQUIRE ACCOUNT TOP-UP INSTRUCTIONS



1. Log on to the HSBC Online Banking and select 'Pay & transfer'

2. Select 'Top up HSBC accounts via eDDA'

Top up HSBC accounts via eDDA	Manage instructions			
Top up instructions	Manage acco	unt top-up instructions		
Set up instructions	View and manage your HS	BC account via Electronic Direct Debit Author	risation (eDDA) that you have set u	ıp.
Manage instructions				
	Transfer from	Transfer to	Daily transfer limit	Sta
	ABC Bank 11111111	HSBC One RMB Savings 000-123456-833	CNY 10,000.00	Active
	ABC Bank 11111111	HKD Current 000-123457-001	HKD 10,000.00	Activ

3. Select 'Manage Instructions'

* Existing set-up instructions are shown (if any)

INSTRUCTION DETAILS

Top up HSBC accounts via eDDA	Manage instructions			
op up instructions	Manage accou	Int top-up instructions		
Set up instructions	initialitage decor			
	View and manage your HSB	C account via Electronic Direct Debit Author	isation (eDDA) that you have set up.	
Manage instructions				
	Transfer from	Transfer to	Daily transfer limit	Status
	ABC Bank 11111111	HSBC One RMB Savings 000-123456-833	CNY 10,000.00	<u>Active</u> ~
	ABC Bank 11111111	HKD Current 000-123457-001	HKD 10,000.00	Active ^
	Top-up account ins	truction details		
	Created on		07/11/2022	
	Start date		07/11/2022	
	End date		Until further notice	•
	Transfer type (?) Frequency (?)		Recurrent Daily	
	U U	-up instructions per day (?)	Unlimited	

4. Select the arrow next to the desired instruction from the list to expand and view the instruction details

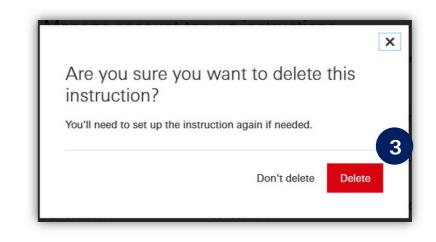
Transfer from	Your linked same-name account number at another local bank
Transfer to	Your linked HSBC account number
Daily transfer limit	Maximum daily transfer a mount and currency • HKD = Hong Kong Dollar • CNY = Renminbi
Instruction status	Active: this instruction has been successfully set up Pending: this instruction is a waiting verification/approval by the debiting bank Suspended: this instruction is suspended as requested by the debiting bank
Created on	Instruction creation date
Start date	Instruction effective date
End date	Until further notice: no expiry date
Transfer type	Recurrent: You can repeatedly top up your HSBC account(s) as per the account top-up instruction details
Frequency	Daily: transfer limit is on daily basis
Number of account top-up instructions per day	Unlimited

DELETE ACCOUNT TOP-UP INSTRUCTIONS

Top up HSBC accounts via eDDA	Manage instructions			
op up instructions	Manage accou	nt top-up instructions		
Set up instructions				
	View and manage your HSB	C account via Electronic Direct Debit Author	isation (eDDA) that you have set u	р.
Manage instructions				
	Transfer from	Transfer to	Daily transfer limit	Status
	ABC Bank	HSBC One RMB Savings		
	11111111	000-123456-833	CNY 10,000.00	<u>Active</u> ~
	ABC Bank 11111111	HKD Current 000-123457-001	HKD 10,000.00	<u>Active</u> ^
	Top-up account inst	ruction details		
	Created on		07/11/2022	
	Start date		07/11/2022	
	End date		Until further not	tice
	Transfer type 🥐		Recurrent	
	Frequency ?		Daily	
	Number of account top-	up instructions per day 🥘	Unlimited	
	Important information			2
		ner local bank if you would like to update the	Delete i	instruction

1. Select the arrow next to the desired instruction from the list to expand and view the instruction details

2. Select 'Delete instruction' to delete the desired instruction



3. Select 'Delete' to confirm the deletion of the desired instruction

DELETE ACCOUNT TOP-UP INSTRUCTIONS


HSBC Banking Pay & tr	ansfer Investment C	ard, Ioan & mortgage Insuranc	e & pension	Hong Kong SAR 🗸 Log off
Top up HSBC accounts via eDDA	Manage instructions			
Top up instructions	Manage acco	unt top-up instruction	ons	
Set up instructions	View and manage your HSI	3C account via Electronic Direct Debi	it Authorisation (eDDA) that you ha	ve set up.
Manage instructions	Your account top	o-up instruction is deleted and yo	ou'll receive a notification for th	ie same.
	Transfer from	Transfer to	Daily transfer limit	Status
	ABC Bank 11111111	HSBC One RMB Saving 000-123456-833	s CNY 10,000.00	<u>Active</u> ~

REMINDER:

Once you confirmed the delete instruction, it's irreversible.

The selected instruction will be removed from the list and you will receive our SMS and email notifying the deletion.

Your instruction is now deleted



Disclaimer: Any displays or illustrations in this document are for reference only. Issued by The Hongkong and Shanghai Banking Corporation Limited